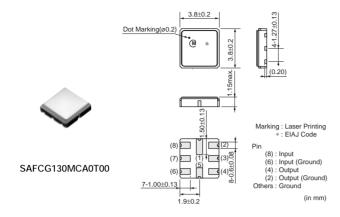
for IF

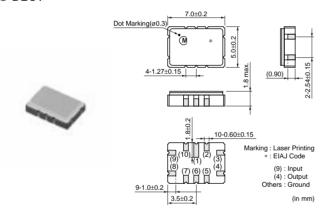
SAW Filters

AMPS/ADC



Part Number	Center Frequency (MHz)	3dB Bandwidth (kHz)	Insertion Loss (dB)	Ripple (dB max.)	Input/Output Impedance
SAFCG130MCA0T00	130.380	±630 min.	5.5 max. (at fo point)	-	310ohm//1.6μH (Input) 310ohm//1.6μH (Output)
SAFCT85M3JB0X05	85.380	±12 min.	5.5 max. (at min. loss point)	1.5 (fo±12kHz)	870ohm//-1.8pF (Input) 870ohm//-1.8pF (Output)

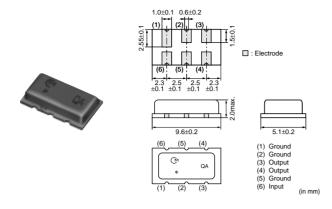
DECT



Part Number	Center Frequency (MHz)	3dB Bandwidth (kHz)	Insertion Loss (dB)	Ripple (dB max.)	Input/Output Impedance
SAFCT110MCA1T00	110.592	±576 min.	4.5 max. (at min. loss point)	-	300ohm//1.2μH (Input) 300ohm//1.2μH (Output)

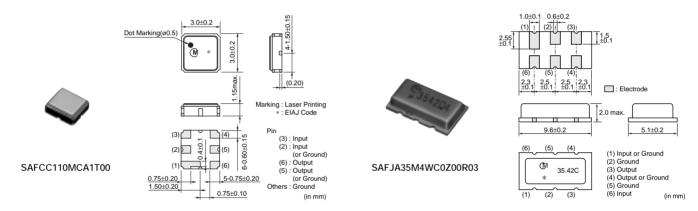
ETCS

muRata



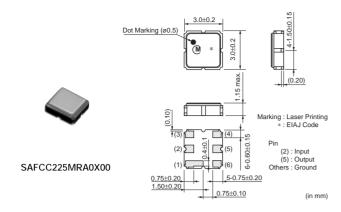
Part Number	Center Frequency (MHz)	3dB Bandwidth (MHz)	Insertion Loss (dB)	Ripple (dB max.)	Input/Output Impedance
SAFJA40M0WQAZ00R10	40.000	±2.5 min.	21.5 max. (at min. loss point)	-	-

GPS



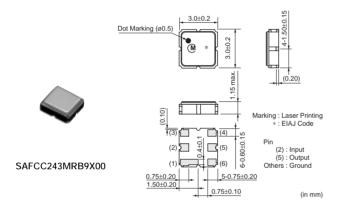
Part Number	Center Frequency (MHz)	3dB Bandwidth (MHz)	Insertion Loss (dB)	Ripple (dB max.)	Input/Output Impedance
SAFCC110MCA1T00	110.0	±1.023 min.	3.7 max. (at min. loss point)	0.6	480ohm//-1.6μH (Input) 650ohm//-1.6μH (Output)
SAFJA35M4WC0Z00R03	35.42 (fn)	1.90 min. (1dB Bandwidth)	20.5 max. (at fn)	1.6 (within 34.62 to 36.22MHz)	14.3k ohm//5.1pF (Input) 4.0k ohm//5.1pF (Output)

GSM



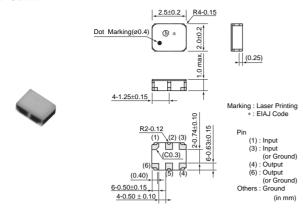
Part Number	Center Frequency (MHz)	3dB Bandwidth (kHz)	Insertion Loss (dB)	Ripple (dB max.)	Input/Output Impedance
SAFCC225MRA0X00	225.000	±80 min.	9.0 max. (at min. loss point)	1.5 (fo±80kHz)	1100ohm//-0.42pF (Input) 900ohm//-0.30pF (Output)
SAFCC282MRA0X01	282.000	±80 min.	9.0 max. (at min. loss point)	1.5 (fo±80kHz)	1000ohm//-0.34pF (Input) 860ohm//-0.34pF (Output)

PHS



Part Number	Center Frequency (MHz)	3dB Bandwidth (kHz)	Insertion Loss (dB)	Ripple (dB max.)	Input/Output Impedance
SAFCC243MRB9X00	243.950	±130 min.	4.5 max. (at min. loss point)	1.0 (fo±100kHz)	760ohm//-1.0pF (Input) 760ohm//-0.8pF (Output)
SAFCC265MRB5X01	265.550	±130 min.	4.5 max. (at fo point)	1.0 (fo±100kHz)	740ohm//-1.0pF (Input) 820ohm//-0.9pF (Output)
SAFDA243MRD9X00	243.950	±130 min.	4.5 max. (at fo point)	1.0 (fo±100kHz)	760ohm//-1.0pF (Input) 760ohm//-0.8pF (Output)

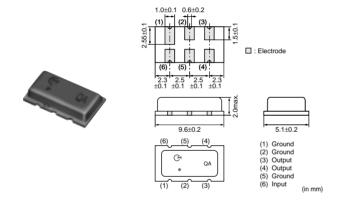
W-CDMA



Filters for Communication Equipment

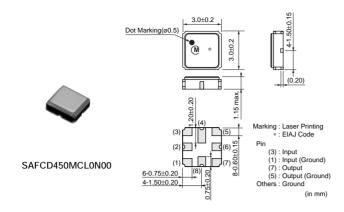
Part Number	Center Frequency (MHz)	3dB Bandwidth (MHz)	Insertion Loss (dB)	Ripple (dB max.)	Input/Output Impedance
SAFSD570MCM0T00	570	±2.5 min.	3.5 max. (at fo point)	0.8 (fo±1.92MHz)	310ohm//120nH (Input) 310ohm//120nH (Output)

Wireless LAN



Part Number	Center Frequency (MHz)	3dB Bandwidth (MHz)	Insertion Loss (dB)	Ripple (dB max.)	Input/Output Impedance
SAFJA43M0WC0Z00R03	43.00 ±0.1MHz (fo)	1.25 min.	21.0 max. (at fo point)	-	-

• 5G W-LAN



Part Number	Center Frequency (MHz)	3dB Bandwidth (MHz)	Insertion Loss (dB)	Ripple (dB max.)	Input/Output Impedance
SAFCD450MCL0N00	450	±8.2 min.	4.5 max. (at min. loss point)	1.5 (fo±8.2MHz)	200ohm//150nH (Input) 200ohm//150nH (Output)
SAFCD570MCL0N00	570	±8.5 min. (2dB Bandwidth)	7.0 max. (fo±8.5MHz)	2.0 (fo±8.5MHz)	200ohm//100nH (Input) 200ohm//100nH (Output)